♦ CollegeBoard

College Board Opportunity
Scholarships—*Build Your*College List

Classroom Guidance Series for Counselors



Today, we will cover the following ...

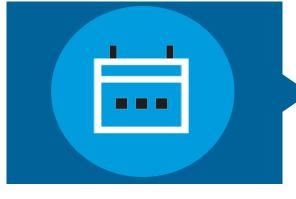
- 01 Build Your College List Overview
- **02** Overview of BigFuture™
- **03** Exploring Colleges in BigFuture
- 04 Saving Colleges in BigFuture

Overview of Build Your College List

\$500 Scholarships

Drawings are random and take place at the end of each month that Build Your College List is open.





Drawings January Through June

This key action step is open to juniors from January through June.

Monthly Winners

500 winners monthly January through March; 100 winners monthly April through June.

1,800 scholarships for building a college list will be given in total.





How to Enter

Students must save at least 6 colleges on their list in BigFuture.

At least half of the scholarships are reserved for lower-income students.



Video: Build Your College List

https://www.youtube.com/watch?v=Ew43INy2-Pc



Four Simple Steps to Complete Build Your College List



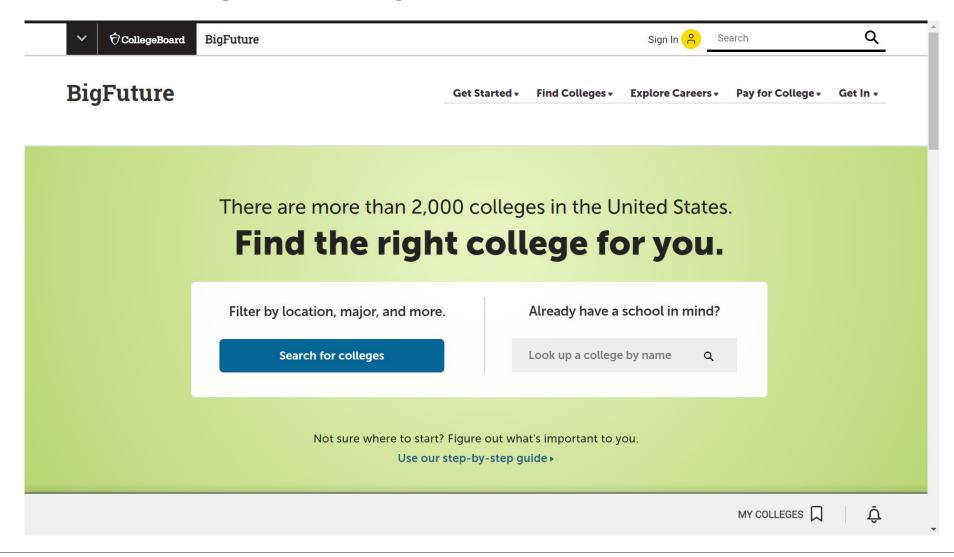
Go to bigfuture.org

Sign in to College Board account

Conduct College Search

Save at least 6 colleges

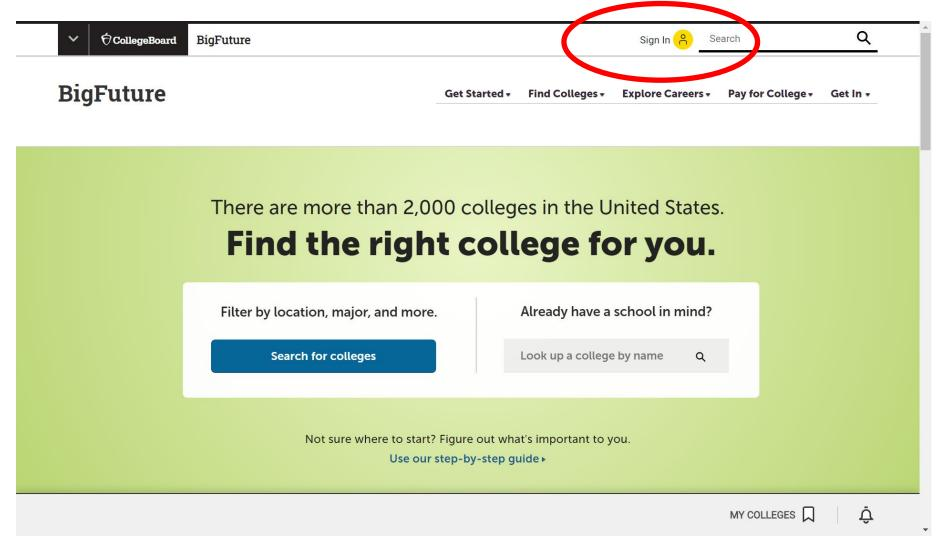
Step One: Go to bigfuture.org





Step Two: Sign in to College Board account

Sign in to your College Board account in order for your work in BigFuture to be saved.

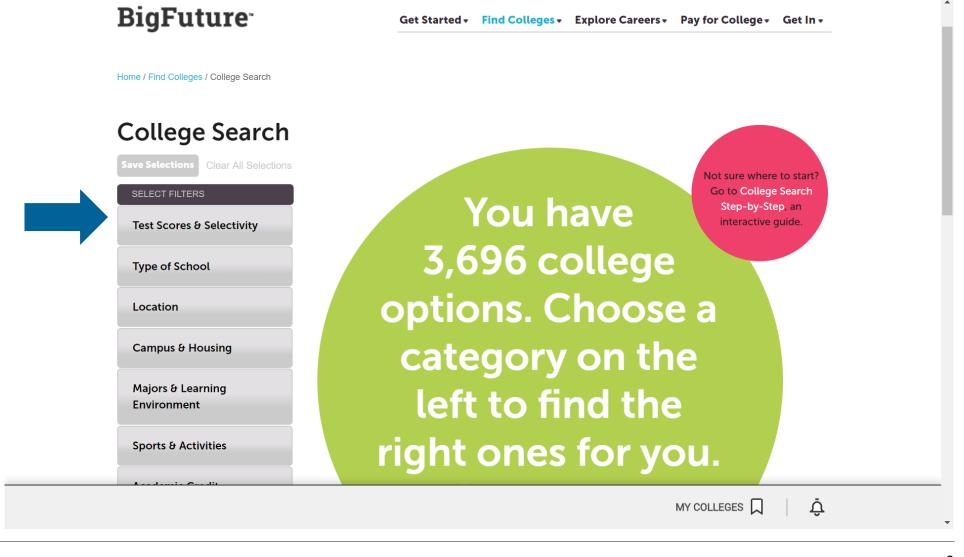




Step Three: Conduct College Search

Indicate preferences by going through each of the tabs.

BigFuture will create a list of colleges based on those preferences.

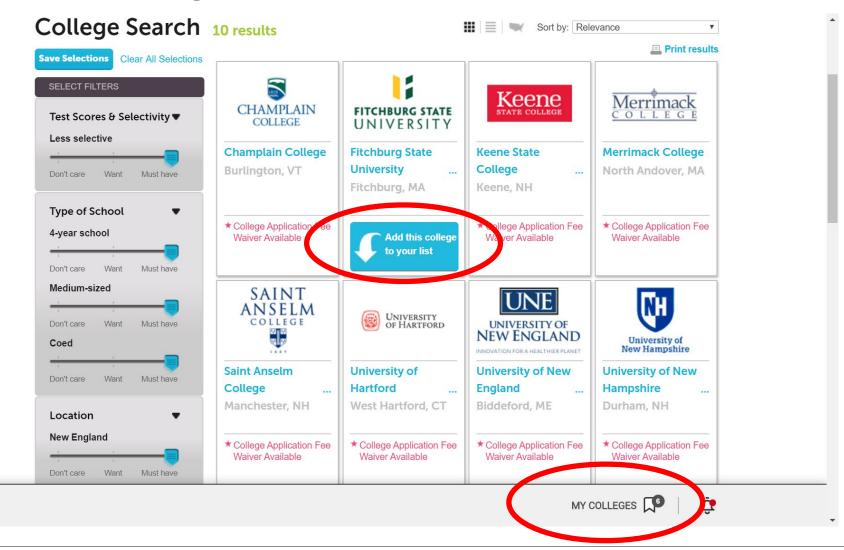




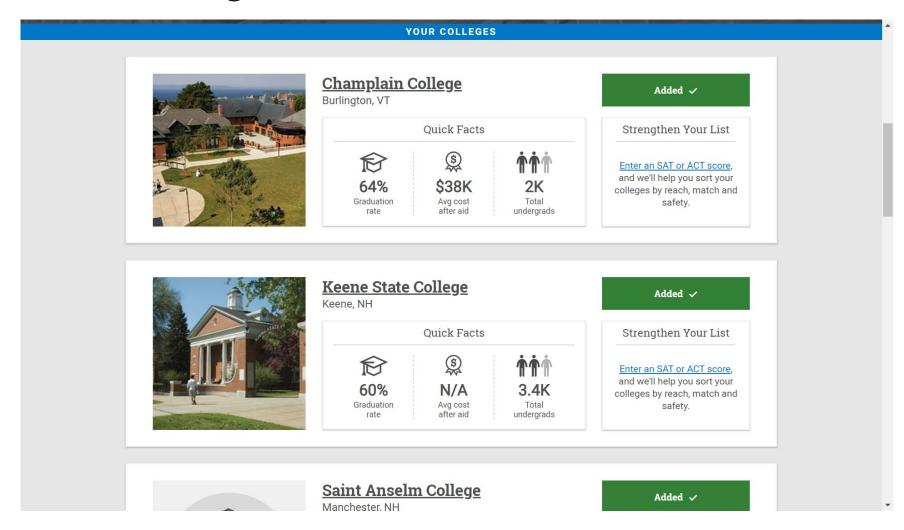
Step Four: Save 6+ Colleges

Add colleges of interest to your list.

The number of colleges saved to your list is at the bottom of the screen.



Review Saved College List



Congratulations!

You Have Completed the Build Your College List Step!

Next step: Practice for SAT®